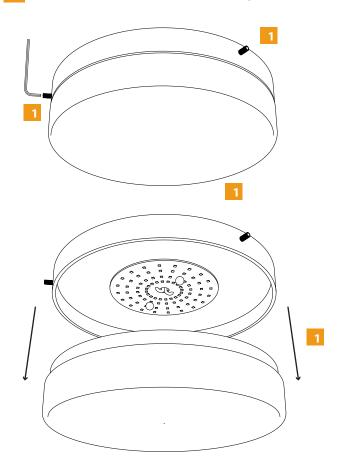
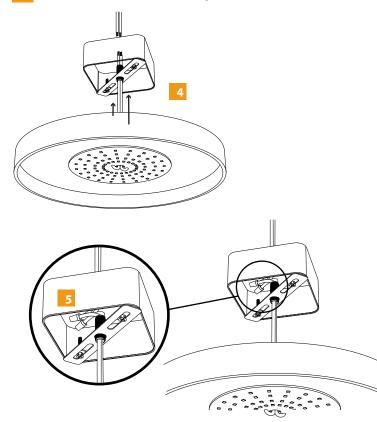


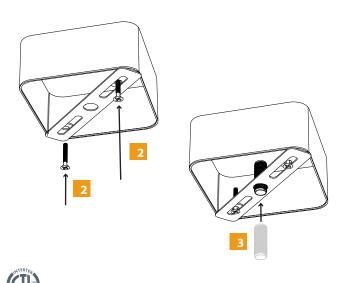
1 Loosen all set screws (3) and remove crystal from face.



- Feed wires through 1/8IP nipple that is mounted to the crossbar and wire the fixture.
- 5 Connect wires from line voltage with wires from fixture.



- 2 Mount crossbar in APKIT to the junction box.
- Thread the 1/8IP nipple into the crossbar that is mounted to the ceiling.



- Install the backplate of the fixture to the nipple with 1/8IP lock washer and 1/8IP nut.
- 7 Place the glass back on the fixture and support while retightening set screws. Turn the Power on.

